

# MT9083A ACCESS MASTER

# **OVERVIEW & SPECIFICATIONS**

780/1310/1383/1490/1550/1625/1650nm (single mode), 850/1300nm (multimode)



# All-in-One Solution for Optical Fiber Construction and Maintenance of Access, FTTx, LAN and Metro Networks

# MT9083A ACCESS MASTER OVERVIEW

Optical fibers are a key technology in today's modern communications systems, including access networks such as FTTx, CATV, and optical LANs. Moreover, optical-fiber technologies are playing increasingly important roles in mobile communications and digital broadcasting systems. Technicians maintaining these diverse systems are forced to carry a large variety of test equipment on-site, including OTDRs, Light Sources, Optical Power Meters, Visible Light Sources, etc., as well as a notebook computer for evaluating the FTTx QoS. On the other hand, fiber construction requires measuring instruments with different functions and performance. As an example, FTTx access networks use single mode (SM) fiber whereas optical LANs use multimode (MM) fiber. In addition, core and backbone networks utilize long fibers while optical access networks use short fibers, both requiring different types of measuring instruments with different performance. But now Anritsu's new line of MT9083A ACCESS Master OTDRs solves all these problems by providing all the measurement functions and performance required for optical fiber construction and maintenance in a compact, lightweight, all-in-one unit that eliminates the burden of carrying many different test sets and instruments on-site. Whatever your work, construction or maintenance, long haul or intra-building, Anritsu has an MT9083A model for your needs.

## **Key Features**

- Ready to test in less than 15 seconds...and all day without recharging
- Specialized testing modes simplify operation
- High resolution and high dynamic range ensure thorough and complete fiber evaluation
- Intelligent analysis software identifies problem splices, connectors and even macrobends
- Rugged, sealed design provides years of service in the most challenging environments
- IP testing option verifies throughput, frame loss and point-to-point connectivity
- Test up to four wavelengths with a single unit single mode, multimode or both
- Unique in-service testing without the need for external filters



# **Designed with the Features that Matter Most**

When buying products, you tend to choose ones that are innovative and from established companies. When you need to install and maintain optical networks, this should also apply. With over 50 years of combined OTDR design, Anritsu, which now includes NetTest, delivers the features that matter.

Having been in the test and measurement business for a long time, we understand that things like performance, portability, reliability, easy operation and of course price are important.

### Quick Startup

The MT9083A is ready for measurement just 15 seconds after power-on so productive work can start immediately.

### Long Battery Life

Since AC power is not always available where you need it, especially at fiber pedestals, the MT9083A typically provides up to 8 hours of operation on a single charge. This coupled with an optional car cord (for cigarette lighter operation) guarantees the MT9083A is ready when you are.

#### Portable

With its light weight design and user friendly dimensions, the MT9083A is perfect for the outside plant environment and can easily be managed with one hand. The shoulder strap (part of the protector option) further increases portability when traveling from the truck to the testing site.

### Rugged

The MT9083A features a solid casework with no fans or vents to allow dust or moisture from entering the unit. In addition, the protector option (MT9083A-010) includes rubber bumpers and a display cover for additional protection from those minor mishaps.

## Generous Data Storage

With the ability to store up to 1,000 traces in internal memory and up to 30,000 via a USB device, the MT9083A offers plenty of storage for collecting and managing data.

### No Experience Required

With the MT9083A, the experience is built in. With specialized testing modes, automatic parameter selection, PASS/FAIL indicators as well as features to virtually eliminate the chance to get "bad" results, the MT9083A can make anyone seems like a 20 year veteran. It's not called the ACCESS Master for nothing!

### Easy "drag and drop" File Transfers

When the MT9083A is connected to a PC via a USB cable, the internal memory of the ACCESS Master can be directly accessed. Data can be selected, dragged and dropped into the PC memory, greatly simplifying file transfers. The MT9083A also supports use of USB memory sticks.

# Common OTDR Data Format

The MT9083A supports the universal Telcordia SR-4731 (issue 2) format making it compatible with not only legacy Anritsu and NetTest products, but with many other vendors data.

# Free and Simple Software Upgrades

Firmware upgrades are easily performed via USB and available from the Anritsu website for registered users or through Anritsu customer support.



# With its versatile built-in functions, the MT9083A offers the ideal solution for efficient optical fiber construction and maintenance.

### All-in-one Test Set

The MT9083A delivers full featured OTDR performance plus loss test set and quality of service measurement in a surprisingly small and lightweight package. At only 28.4cm wide x 20cm tall x 7.7cm deep and 2.2 kg (4.8 lbs.), it is field portable, yet rugged enough to withstand the outside plant environment. When equipped with power meter, visual light source and IP test options, it replaces several, larger pieces of test equipment.



Up to four wavelengths Dual USB ports for quick Visible laser source for from a single port for and easy data transfer easy fiber identification any application and bend/break location \* Shown with protector option (MT9083A-010) Up to 8 hour battery IP options for Optical Power meter verifying QoS of life plus quick options with up to +30 dBm 10/100/1000MB recharge measurement range links



# **Exceptional OTDR Performance...from the World's First OTDR Manufacturer**

Evaluation of access networks ranging from a few kilometers to metro networks reaching up to 100 km in length is becoming commonplace, requiring OTDRs to have the performance and functions for evaluating both short and long fibers. Designed with this in mind, the ACCESS Master delivers on both fronts.

# Improved Short Fiber Analysis

An event dead zone of less than 1m (80 cm typical) and a sampling resolution of 5 centimeters allow the MT9083A to evaluate connections and troubleshoot central office, FTTx and intra-building faults with ease – providing a level of detail never before seen.

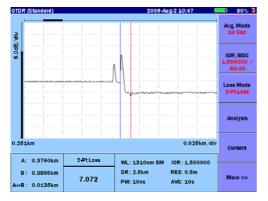


Fig. 1: With its high resolution optics, the MT9083A provides exceptional detail allowing users to quickly determine where the problem is – even when events are closely spaced.

# **Extended Range Testing of 100+km Fibers**

In addition to its superb high-resolution performance, the MT9083A also features up to 38.5dB of dynamic range allowing it to easily test 100+ km spans making it a very useful tool for any network type.

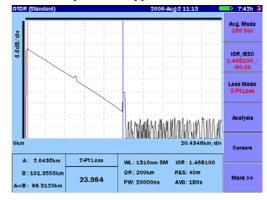


Fig 2: Spans of over 100 km are also easily tested making the MT9083A the only tool you will need - for any network type.

# **Convenient Features**

## **Active Fiber Check**

Not only can OTDR measurements be effected when the optical fiber is in-service but there is a potential risk of damage to the transmitter and OTDR receiver. To prevent these problems, the MT9083A verifies if light is present before starting measurement and will not transmit if it is. An on-screen warning and internal OTDR protection are also part of this useful feature.

# **Waveform Comparison Function**

Compare current and stored trace data to easily assess changes over time and to locate problems before they effect service or compare traces at different wavelengths to identify installation issues such as macrobending.

# **Integrated Macrobend Detection**

With many technicians making the switch from copper installations to optical fiber, installation issues such as macrobends are bound to occur. To help prevent this, Anritsu has developed a macrobend detection feature for the MT9083A that will alert technicians when a possible macrobend is present. This provides a higher quality of service for the customer and eliminates costly troubleshooting for you.

# **Event Table with User Defined Thresholds**

PASS/FAIL thresholds for key acceptance criteria such as splice loss, connector loss and reflectance can be set in the MT9083A allowing technicians to easily assess a fiber's condition. Failing values are clearly highlighted in the event table alerting technicians of potential problems.

# **Multiple Wavelengths and Models**

With nine available wavelengths spanning both single mode and multimode, the ACCESS Master MT9083A is sure to meet your individual needs. Up to four of these wavelengths can be combined into a single optical output providing full spectrum characterization.

# Wavelengths for Today's Networks

Sometimes you just need more than the traditional 1310 and 1550 nm wavelengths to certify your next generation networks. The MT9083A offers a host of specialized wavelengths including 1383 nm for water peak verification of CWDM carrying fibers, 1650 nm (with integrated filter) for live fiber troubleshooting, 1490 nm for verification of voice, data and IP based video services and 780 nm for inservice troubleshooting of FTTx networks - without the need for any additional filters.



# **Solutions for Various Measurement Needs**

Products that offer many features are often complicated to use. The MT9083A however, simplifies operation by offering task-specific testing modes that automate testing and guide novice users. Dedicated testing modes are available for fault location, cable installation, loss budget testing, visual fault location and IP testing.

# **Simple Operation**

To simplify testing, the MT9083A features dedicated measurement modes via the top menu to automate and simplify the task at hand.



Fig.3: Dedicated measurement modes simplify testing for any skill level

### **Fault Location**

FAULT LOCATE mode is designed for the novice or someone who only uses an OTDR occasionally. Simply connect the fiber and press START. The unit will verify the fiber is connected correctly, select testing parameters and provide a text response indicating fault/break location - easy to read results for any skill level.

# **General OTDR Testing**

For those who have more experience or would like to perform more advanced testing, STANDARD OTDR mode allows the user to set all parameters and compare traces manually, automatically or somewhere in between.

# **Optical Fiber Construction and Certification**

When final cable acceptance is the task at hand, CONSTRUCTION mode greatly simplifies operation through its innovative wizard. Select the required testing wavelengths, number of fibers and file naming scheme and construction mode acts as the project manager guiding the user through the testing, while ensuring consistency with testing parameters and filenames – virtually eliminating user induced errors and missing files.

# Value

Whatever your construction or maintenance needs, the new ACCESS Master MT9083A is designed to reduce the time to install, commission and maintain your optical networks – without breaking your budget.

# **NETWORKS PC Software for Analysis and Reporting**

Once the data is collected, NetWorks PC emulation software makes analysis and report generation a breeze. Professional reports including splice loss, fiber acceptance and exceptions as well as various printing options are possible with only a few mouse clicks.



Fig.4: Comprehensive, professional reports are easily generated




Fig.5: Various printing options ensure you have the results you need.



# A True all-in-one Tester

An OTDR, Optical Power Meter, Visible Light Source, and IP tester are built into Anritsu's compact, light-weight MT9083A supporting tasks ranging from searching for faults in optical fibers to QoS evaluation to FTTx troubleshooting with just one unit.

# **Complete Loss Test Set Features**

# Standard Stabilized Light Source

The OTDR port also functions as a stabilized light source providing continuous wave, 270Hz, 1kHz and 2kHz modulations for easy fiber identification. This is standard equipment on all models – a chargeable option on most other OTDRs.

# **Standard Integrated Power Meter**

In the base unit, the OTDR port also functions as an integrated power meter for verification of optical power levels. Additional power meter options are available for higher power transmissions and loop-back testing.

# Visual Laser Source for easy fault location and fiber identification

A Visible Light Source is useful for tracking down bad connections, splices and fiber management issues such as macrobends. The optional Visible Light Source is factory installed in the MT9083A and features up to 5 km (3 miles) of operation.

# Optical Power Meter Options - up to +30 dBm

In place of the standard power meter, the MT9083A offers three optional optical power meters; one supports both SM and MM fibers (MT9083A-003) while the others feature higher measurement range for SM only applications (-004, -005). When measurement of high optical powers, typically more than +20 dBm (like those used by CATV companies) is required, power meter (Option 005) using an optical integrator sphere can be used to make long-term measurements with high stability at levels above +30 dBm.

### **Data Table for Saved Results**

Loss test set measurements for multiple wavelengths can be saved into a results table for easy comparison and archiving. The table can also be saved as a text file and exported to a PC spreadsheet program for further manipulation or integration into a standard company template.

# **Optical Access Network QoS Evaluation Using IP Test**

Faults that cause drops in FTTx service speed are handled differently according to whether the cause is outside or inside the building. In addition, business users are starting to think about guaranteed bandwidth services and higher-speed gigabit services. The MT9083A has a built-in IP Network Connection Check function that can be used for both optical fibers and optical access QoS evaluation.

# **Connection and Ping Tests**

The first step in testing a service is to verify continuity. The built-in IP Connection Test Function supports both PPPOE and DHCP services.

### FTTx Download Speed Evaluation

FTTx service performance is easily evaluated from the download throughput. Previous evaluation systems were always limited by the PC performance (CPU speed, memory size, OS, load) and never provided accurate measurements. Using the MT9083A Download Throughput Measurement function frees the results from the impact of PC performance and provides accurate results. This allows the causes of drops in FTTx service speeds to be pinpointed to the network side or the user's PC side.

# Throughput Measurement and Frame Counter

The MT9083A has a two-way throughput measurement function for efficient evaluation of guaranteed bandwidth services. When an MT9083A is connected to each end of the service, both the upload and download speeds can be evaluated. And since the built-in frame counter functions can be used to measure received frame types and to count error frames, network usage efficiency can be measured easily too.

# Gigabit Ethernet Support

The MT9083A has an optional built-in 1000Base-T electrical interface for evaluating Gigabit Ethernet throughput (up to full line rate) for verifying performance on increasing common Gigabit Ethernet services

### Faults Identified

When issues are present, possible causes are displayed on-screen to help isolate the source of the problem.



# MT9083A ACCESS MASTER SPECIFICATIONS

Item General Specifications			
	With and protection (antion 040)	Size: 270(W) x 165(H) x 61(D) mm	
Dimensions and mass	Without protector (option 010)	Weight: 2.2 kg (4.8 lbs) including battery	
	With protector (option 010)	Size: 284(W) x 200(H) x 77(D) mm	
	with protector (option 010)	Weight: 2.9 kg (6.4 lbs) including battery	
Display	6.5 inch TFT-LCD (640×480, with ba	acklight, transparent type)	
Interface	USB 1.1, TypeA×1 (memory), Type	B×1(USB mass storage).	
Data Storage	Internal memory: 20 MB (~1000 trac External memory (USB): ~30,000 tra		
Power supply	12 VDC, Allowable input voltage range 100 to 240 VAC, Allowable input volt		
Battery	Type: Lithium ion Operating Time* <sup>1</sup> : 8 hours Recharge Time: <5 hrs (power off)		
Power saving functions	Backlight off: disable/1–99 minutes Auto shutdown: disable/1–99 minute	s	
Vertical scale	0.05, 0.125, 0.25, 0.5, 1.25, 2.5, 5, 6	.5 dB/div	
IOR setting	1.000000 - 1.999999 (0.000001steps	s)	
Units	km, m, kft, ft, mi		
Languages	`	Chinese - contact Anritsu for availability of others)	
Sampling Points*2	Normal: 5001, High density: 20001 o	or 25001	
Sampling Resolution	5 cm (min)		
Reflectance Accuracy	Single mode: ±2 dB, multimode: ±4 d		
Distance accuracy		10 <sup>-5</sup> <u>+</u> marker resolution (excluding IOR uncertainty)	
Distance Range	Single mode: 0.5, 1, 2.5, 5, 10, 25, 50, 100, 200 km (except 780nm: 0.5, 1, 2.5km) Multimode: 0.5, 1, 2.5, 5, 10, 25, 50, 100 km		
Testing Modes	Fault locate: provides end/break location, end to end loss, fiber length Standard OTDR: user selectable automatic or manual set-up Construction OTDR: automated, multi-wavelength testing Light source: stabilized light source (CW, 270Hz, 1kHz, 2kHz output) Loss test set (optional): power meter and light source Visual fault locator (optional): visible red light for fiber identification and troubleshooting IP test (optional): connectivity and throughput for 10/100/1000 MB		
Fiber event analysis	Auto or manual operation, displayed in table format User defined PASS/FAIL thresholds: - reflective and non-reflective events: 0.01 to 9.99 dB (0.01 dB steps) - reflectance: 20.0 to 60.0 dB (0.1 dB steps) - fiber end/break: 1 to 99 dB (1 dB steps) Number of detected events: up to 99 Macrobend detection		
OTDR trace format	Telcordia universal issue 2 (SR-4731)		
Other functions	Real time sweep *3: 0.15 second Loss modes: 2 point loss, dB/km, 2 p Averaging modes: timed (5 – 180 se Live Fiber detect : verifies presence Connection check: Automatic check Trace overlay and comparison	conds) of communication light in optical fiber( ≥-40dBm)	
Environmental conditions	Operating temperature and humidity: 0 to +40C,<80% (non-condensing)  Storage temperature and humidity: -20 to +60C, <80% (non-condensing)  Vibration: Conforming to MIL-T-28800E Class 3  Drop: MIL-T-28800E Style C (20.3 cm corner, surface total 14 times shocks, Power OFF)  Dust proof: MIL-T-28800E Class 2		
EMC	EN61326:1997/A1:1998/A2 : 2003 (Class A, Annex A)		
Laser Safety	IEC Pub 60825-1:2001 Class:1 mod 21CFR1040.10 (laser notice no. 50)	el 051, 052, 060, 061, 062 Class:1M model 050	

<sup>&</sup>lt;sup>2</sup> Typical, backlight off, sweeping halted at 25°C, 6 hours typical continuous testing <sup>2</sup> Either high density value is selected depending on distance range <sup>3</sup> Sampling mode normal. Except models 062, 068 – 1 second or less



	OTDR Specifications					
Model	Wavelength <sup>*4</sup>	Fiber Type	Pulsewidth <sup>*8</sup>	Dynamic Range *5	Deadzone (Fresnel) *6	Deadzone (Backscatter) *7
050	1310 <u>+</u> 30nm			38.5dB	<u>≤</u> 1m . (80 cm typical) .	<u>&lt;</u> 5m
051	1550 <u>+</u> 30nm			37dB		<u>&lt;</u> 5.5m
052	1650 <u>+</u> 5nm			33.5dB		<u>&lt;</u> 6.5m
053	1310/1550 <u>+</u> 30nm			38/36.5dB		<u>&lt;</u> 5/5.5m
054	1550 <u>+</u> 30/1650 <u>+</u> 5nm			36/33.5dB		<u>&lt;</u> 5.5/6.5m
055	1310/1550 <u>+</u> 30nm, 1650 <u>+</u> 5nm		2000, 4000, 10000, 20000ns	37.5/36/33.5dB		<u>&lt;</u> 5/5.5/6m
056	1310/1490/1550 <u>+</u> 30nm	Single Mode		36/34.5/34.5dB		<u>&lt;</u> 6/6.5/6.5m
057	1310/1550/1625 <u>+</u> 30nm	(SMF) 8-10/125um ITU-T G.652		36/34.5/31.5dB		<u>&lt;</u> 6/6.5/7.5m
058	1310/1490/1550/ 1625 <u>+</u> 30nm	110-1 0.032		34/32.5/32.5/ 29.5dB		<u>&lt;</u> 7/7.5/7.5/8.5m
059	1310/1550/1625 <u>+</u> 30n m, 1383 <u>+</u> 2nm			34/32.5/29.5/ 33dB		<u>&lt;</u> 7/7.5/8.5/7.5m
060	1490 <u>+</u> 30nm			36.5dB	1m	<u>&lt;</u> 5.5m
061	1625 <u>+</u> 30nm			33.5dB		<u>&lt;</u> 6.5m
062	780 <u>+</u> 20nm		700	8dB (10ns)		<u>&lt;</u> 7m
068	780 <u>+</u> 20/1550 <u>+</u> 30nm		780nm: 5, 10ns	8/36.5dB	1m	<u>&lt;</u> 7/5.5m
063	1310/1550 <u>+</u> 30nm, 850/1300 <u>+</u> 30nm	HYBRID (SMF/MMF)	Same as SMF & MMF	38/36.5dB, 28/27dB	<1m	≤5/5.5m, ≤4/5m (3/4m typ)
064	850/1300 <u>+</u> 30nm	Multimode	3, 10, 20, 50, 100,	28/27dB	(80 cm typical)	<4/5m (3/4m typ)
065	850 <u>+</u> 30nm	(MMF) 62.5/125um	200, 500, 1000, 2000, 4000ns	28dB		<pre>&lt;4m (3m typ)</pre>

# Notes

Pulse width: 4  $\mu s$  (Options 063, 064 1300 nm), Pulse width: 100 ns (Options 063, 065 850 nm)

Pulse width: 10 ns (Options 062, 068 780 nm)

Distance range: 100 km (Options 050 to 061, Option 063 1310/1550 nm, Options 068 1550 nm)

Distance range: 25 km (Option 063 850/1300 nm, Options 064, 065 850/1300 nm)

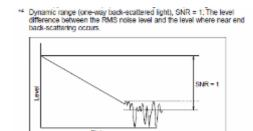
Distance range: 2.5 km (Option 062, 068 780  $\mu$ m)

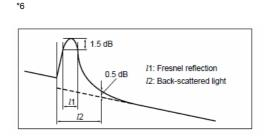
....Averaging: 180 seconds, SNR=1 method, 25°C

 $^{*6}$  Pulse width: 3 ns (Options 050 to 061, 063, 064, 065, Options 068 1550 nm)

Pulse width: 5 ns (Options 062, 068, 780 nm)

Return loss: 40 dB, 25°C (Refer to the figure below)





 $<sup>^{\</sup>star7}$  Pulse width 10 ns, return loss 55 dB, Deviation ±0.5 dB, 25°C

 $<sup>^{*4}</sup>$  25°C, Pulse width: 1  $\mu$ s (all except 850, 1300, 780 nm) , 850/1300 nm: 100ns, 780 nm: 10ns

 $<sup>^{*5}</sup>$  Pulse width: 20  $\mu s$  (Options 050 to 061, Option 063 1310/1550 nm, Options 068 1550 nm)

 $<sup>^{*8}</sup>$  1000-4000 ns cannot be selected when wavelength is 850 nm



Loss Test Set Specifications – Standard on all models <sup>*10</sup>					
Stabilized Light Source (through OTDR port)			Standard Integrated Power Meter*13 (through OTDR port)		
Item Specification		Item	Specification		
Wavelength	Same as OTDR	Maximum Input	+10 dBm		
Spectral Width*9	≤10nm (1383: ≤1nm)	Measurement Range	-50 to -5 dBm		
Fiber Type	Same as OTDR	Fiber Type	Same as OTDR		
Optical Connector	Same as OTDR	Optical Connector	Same as OTDR		
Output Power <sup>*9</sup>	-5 ±1.5 dBm	Accuracy*16	<u>+</u> 6.5%		
Output Stability*11	<u>+</u> 0.1dB	Supported Wavelengths	1310, 1550, 1625 nm plus		
Modes of Operation *12	CW, 270Hz, 1kHz, 2kHz		* 1490 nm (056, 058, 060) * 1383 nm (059)		
Laser Safety	Same as OTDR		* 1650 nm (050, 051, 053, 054, 055, 057, 061)		

Loss Test Set Specifications – Optional on all Models*13  Power meters (003, 004, and 005) and visual light source must be added as separate line items.					
	Optical Power	<b>Meter</b> (Option 003, 004, 005)*13			
Option Number	Option Number MT9083A-003 MT9083A-004 MT9083A-005				
Supported Fiber Type	Single Mode: 8-10/125 um (G.652), Multimode: 62.5/125um	Single Mode: 8-10/125 um (G.652) *PC only for UPC connector, angled only for APC connector*	Single Mode: 8-10/125 um (G.652)		
Measurement Range <sup>*14</sup>	+3 to -70 dBm	+23 to -50 dBm	+30 to -43 dBm		
Wavelength Range	750 to 1700 nm	1200 to 1700 nm			
Calibrated Wavelengths	850, 1300, 1310, 1383, 1490, 1550, 1625, 1650 nm	1310, 1383, 1490, 1550, 1625, 1650 nm			
Optical Connector	Universal – uses MA9005A adapters	Universal – uses UNIV-XX adapters (same as OTDR) Universal – uses MA9005B adapters			
Accuracy*15	<u>+</u> 5%				
Linearity	<u>+</u> 3%	<u>+</u> 3%			
Features	Store reference, loss table, recognition of modulated light (270Hz, 1kHz, 2kHz)				
	Visible L	ight Source (Option 002)			
Central wavelength	650 nm ±15 nm (at 25°C)				
Optical output	-2 ± 1.5 dBm (CW)	-2 ± 1.5 dBm (CW)			
Output optical fiber	8-10/125 μm, SMF (ITU-T G.652)				
Optical connector	2.5mm universal	2.5mm universal			
Optical safety	IEC Pub 60825-1Class 3R, 21CFR1040.10				
Environmental	Same as OTDR		,		

<sup>\*\*10</sup> Light source not available at 780 nm, power meter not available at 780, 850, 1300 or 1650 nm

\*\*11 CW, 0° to 40 (±1) difference between max/min. values over 1 minute, SM fiber

<sup>\*12</sup> Modulation +1.5% with 10 minute warm up

<sup>\*13</sup> If option 003, 004 or 005 is ordered, the standard integrated power meter is not available

<sup>\*14</sup> Peak power, subtract 3 dB for modulated tones

<sup>\*15</sup> CW, model 003: @-10 dBm 1310 and 1550 nm, model 004/005: @0 dBm

<sup>\*16</sup> CW input, -20 dBm @ 1550 nm, 23oC



# MT9083A ACCESS MASTER Selection and Ordering Guide

# 1) Select Model

Includes ACCESS Master OTDR, AC charger/adapter, battery pack (1) and printed user's manual. Also included are choice of one OTDR connector adapter (two for model 063) and line cord – select these below.

Model/ Order No.	Wavelength	Application
MT9083-050	1310nm, single mode	General-purpose model for construction, maintenance and fault location
MT9083-051	1550nm, single mode	General-purpose model for construction, maintenance and fault location
MT9083-052	1650nm, single mode	In-service measurement – integrated filter to block transmissions
MT9083-053	1310/1550nm, single mode	General-purpose model for construction, maintenance and fault location
MT9083-054	1550nm & 1650nm, SM	General-purpose models for construction, maintenance and fault location plus In-
MT9083-055	1310/1550nm & 1650nm, SM	service measurement – integrated filter to block transmissions
MT9083-056	1310/1490/1550nm, SM	General-purpose plus 1490 nm for FTTx/PON applications
MT9083-057	1310/1550/1625nm, SM	General-purpose plus enhanced macrobend detection at 1625 nm
MT9083-058	1310/1490/1550/1625nm, SM	General purpose for any application or full spectrum characterization
MT9083-059	1310/1383/1550/1625nm, SM	General-purpose plus supports Water Peak testing at 1383 nm
MT9083-060	1490nm, single mode	FTTx/PON testing
MT9083-061	1625nm, single mode	Enhanced macrobend detection
MT9083-062	780nm, single mode	For troubleshooting live FTTx/PON networks
MT9083-068	780 &1550nm, single mode	For troubleshooting live FTTx/PON networks plus verification and macrobend detection on dark fibers
MT9083-063	850/1300 nm (multimode) 1310/1550 nm (single mode)	Best unit for contractors or anyone who installs or maintains hybrid networks
MT9083-064	850/1300 nm, multimode	Multimode fiber model
MT9083-065	850 nm, multimode	Multimode fiber model

# 2) Select Line Cord

Line Cord One line cord included at no charge - must be added as a separate line item				
Model/Order	Description	Model/Order No.	Description	
MT9083A-US	United States line cord	MT9083A-AU	Australia line cord	
MT9083A-UK	United Kingdom line cord	MT9083A-IT	Italy line cord	
MT9083A-EU	European Union line cord			



# 3) Select OTDR Connector Type

Optical Connector  One adapter included at no charge (two with models 054, 055, 063) - must be added as a separate line item.				
Model/Order No.	Description	Model/Order No.	Description	
MT9083A-025	FC-APC connector - single mode only (additional charge applies)	MT9083A-038	ST connector	
MT9083A-026	SC-APC connector - single mode only (additional charge applies)	MT9083A-039	DIN connector	
MT9083A-033	LC connector	MT9083A-040	SC connector	
MT9083A-037	FC connector	MT9083A-043	HMS-10/A connector	

# 4) Select Loss Test Set Options

Optical Power Meter  Must be added as separate, chargeable line items.				
Model/Order No.	Description			
MT9083A-003	SMF/GIF Optical Power Meter			
MT9083A-004	MT9083A-004 SMF Optical Power Meter			
MT9083A-005	SMF High Power Optical Power Meter			
	Visible Light Source			
Model/Order No.	Description			
MT9083A-002	Visible Laser Diode			

# 4a) Select Power Meter Connector Type (option -003 or -005 only)

One adapter included at no charge, select from replacement adapter section. Must be added as a separate line item.

# 5) Select Network Test Options

Network test function  Must be added as separate, chargeable line items.		
Model/Order No.	Description	
MT9083A-001	IP Network Connection Check Function	
MT9083A-011	Gigabit Ethernet Upgrade (requires option MT9083A-001)	



# 6) Select Accessories & Replacement Items

	Accessories				
	Must be added as separate, chargeable line items.				
Model/Order No.	Description				
MT9083A-010	Protector (includes rubber bumpers, display cover and shoulder strap)				
MT9083A-MAN	Hardcopy MT9083A operation manual				
MT9083A-IPMAN	IP network connection check function manual				
B0582A	Soft carrying case				
B0583A	Hard carry case for MT9083A - attaché style				
B0549	Hard carry case for MT9083A with handle and wheels				
Z0921A	Replacement battery pack for MT9083A				
J1295	Car plug cord				
NETWORKS	PC emulation software for data analysis and reporting				
	Peripherals				
BL-80R2	Thermal printer kit (must also order BL-100W AC adapter, J1314 printer cable and E	L-80-30 paper ro	olls)		
BL-100W	AC adapter for BL-80R2 printer				
J1314	Printer cable for BL-80R2 printer				
BL-80-30	Printer paper for BL-80R2 Thermal Printer (10 rolls/set)				
	Retrofit Options for existing units – unit must be returned to authorized service	ce center			
MT9083A-110	Protector (retrofit)				
MT9083A-103	SMF/GIF Optical Power Meter (Retrofit)				
MT9083A-104	SMF Optical Power Meter (Retrofit)				
MT9083A-105	SMF High Power Optical Power Meter (Retrofit)				
MT9083A-102	Visible LD (Retrofit)				
MT9083A-101	IP Network Connection Check Function (retrofit)				
MT9083A-111	Gigabit Ethernet Upgrade (retrofit - requires option MT9083A-001 or MT9083A-101)				
	Replacement Adapters				
Туре	OTDR/source port/ Power meter (MT9083A-004)	Power meter (MT9083A-003	Power meter (MT9083A-005		
LC	UNIV-LC	MA9005A-33	MA9005B-33		
FC	UNIV-FC	MA9005A-37	MA9005B-37		
Angled FC (AFC)	UNIV-AFC	N/A	N/A		
ST	UNIV-ST	MA9005A-38	MA9005B-38		
DIN	UNIV-DIN	MA9005A-39	MA9005B-39		
HMS-10A	J0618F	MA9005A-43	MA9005B-43		
sc	UNIV-SC	MA9005A-40	MA9005B-40		
			i .		



# **Related Anritsu Products**

# **CMA50 Optical Loss Test Set**

All-in-one light source, power meter, visual fault locator and optical return loss meter for optical fiber construction and maintenance. They are offered with common calibration wavelength and connector options to meet any testing requirement from FTTx networks to long haul telephony links to multimode LAN, and CATV.

# **CMA5 Optical Power Meter and Light Source**

The CMA5 Series Power Meters are ideal for attenuation and power throughput measurements on point-to-point fiber optic links. The CMA5 Series Light Sources provide an economical and stable laser source for use in point-to-point attenuation measurement. They feature a rugged design, built to withstand the difficult testing environment of fiber optic cable installation and maintenance.

# **CMA 5000 Multilayer Testing Platform**

The CMA5000 is the industry's premier test and measurement solution featuring Gigabit Ethernet, DWDM, SONET/SDH, OTDR, ORL, PMD and CD applications. Through its open-architecture design, the CMA5000 offers the highest performance measurement applications in one powerful, modular platform.

## **CMA3000 Mobile and Fixed Access Network Tester**

CMA 3000 is designed specifically for field technicians who install and maintain mobile-access and fixed-access networks. The CMA 3000 is a powerful tool for a wide range of applications, including fast first-aid troubleshooting to comprehensive, in-depth and all-layer analysis of transmission problems. The basic CMA 3000 configuration, with its two 2 Mbps receivers and transmitters, supports framed and unframed testing and monitoring of 2 Mbps systems.











### **Anritsu Corporation**

5-1-1 Onna, Atsugi-shi, Kanagawa, 243-8555

Japan

Phone: +81-46-223-1111 Fax: +81-46-296-1264

# • U.S.A.

### **Anritsu Company**

1155 East Collins Blvd., Richardson, TX 75081,

U.S.A.

Toll Free: 1-800-ANRITSU (267-4878)

Phone: +1-972-644-1777 Fax: +1-972-671-1877

### Canada

### Anritsu Electronics Ltd.

700 Silver Seven Road, Suite 120, Kanata,

Ontario K2V 1C3, Canada Phone: +1-613-591-2003 Fax: +1-613-591-1006

### Brazil

### Anritsu Electrônica Ltda.

Praca Amadeu Amaral, 27 - 1 Andar 01327-010-Paraiso-São Paulo-Brazil

Phone: +55-11-3283-2511 Fax: +55-11-3288-6940

#### U.K.

### Anritsu EMEA Ltd.

200 Capability Green, Luton, Bedfordshire LU1

3LU, U.K.

Phone: +44-1582-433280 Fax: +44-1582-731303

### • France

### Anritsu S.A.

9, Avenue du Québec Z.A. de Courtabœuf

91951 Les Ulis Cedex, France Phone: +33-1-60-92-15-50 Fax: +33-1-64-46-10-65

### Germany

# Anritsu GmbH

Nemetschek Haus, Konrad-Zuse-Platz 1

81829 München, Germany Phone: +49 89 442308-0 Fax: +49 89 442308-55

### Italy

### Anritsu S.p.A.

Via Elio Vittorini, 129, 00144 Roma, Italy

Phone: +39-6-509-9711 Fax: +39-6-502-2425

## Sweden

### Anritsu AB

Borgafjordsgatan 13, 164 40 KISTA, Sweden

Phone: +46-853470700 Fax: +46-853470730

### • Finland

### Anritsu AB

Teknobulevardi 3-5, FI-01530 Vantaa, Finland

Phone: +358-20-741-8100 Fax: +358-20-741-8111

### Denmark

### Anritsu A/S

Kirkebjerg Allé 90 DK-2605 Brøndby, Denmark

Phone: +45-72112200 Fax: +45-72112210

# • United Arab Emirates

### Anritsu EMEA Ltd.

### **Dubai Liaison Office**

P O Box 500413 - Dubai Internet City

Al Thuraya Building, Tower 1, Suit 701, 7th

D. . . . .

Dubai, United Arab Emirates Phone: +971-4-3670352 Fax: +971-4-3688460

# Singapore

## Anritsu Pte Ltd.

10, Hoe Chiang Road, #07-01/02, Keppel

Towers,

Singapore 089315 Phone: +65-6282-2400 Fax: +65-6282-2533

### • P.R. China (Hong Kong)

### Anritsu Company Ltd.

Suite 923, 9/F., Chinachem Golden Plaza, 77

Mody Road,

Tsimshatsui East, Kowloon, Hong Kong, P.R.

China

Phone: +852-2301-4980 Fax: +852-2301-3545

# • P.R. China (Beijing)

### Anritsu Company Ltd.

### **Beijing Representative Office**

Room 1515, Beijing Fortune Building, No. 5, Dong-San-Huan Bei Road,

Chao-Yang District, Beijing 10004, P.R. China

Phone: +86-10-6590-9230 Fax: +86-10-6590-9235

### Korea

### Anritsu Corporation, Ltd.

8F Hyunjuk Building, 832-41, Yeoksam dong,

Kangnam-ku, Seoul, 135-080, Korea

Phone: +82-2-553-6603 Fax: +82-2-553-6604

# • Australia

## Anritsu Pty Ltd.

Unit 21 / 270 Ferntree Gully Road, Notting Hill, Victoria 3168 Australia

Phone: +61-3-9558-8177 Fax: +61-3-9558-8255

# Taiwan

### Anritsu Company Inc.

7F, No. 316, Sec. 1, Neihu Rd., Taipei 114,

Taiwan

Phone: +886-2-8751-1816 Fax: +886-2-8751-1817

# • India

# **Anritsu Corporation**

# India Liaison Office

Unit No. S-3, Second Floor, Esteem Red Cross

Bhavan,

No. 26, Race Course Road, Bangalore 560

001, India

Phone: +91-80-32944707 Fax: +91-80-22356648

